



Quick Start Guide

Contents

	Specification	p.01
\$	Front Panel I/O Connections	p.02
	Component List	p.03
	Motherboard Installations	p.04
	SSD Installation	p.05
	GPU & PSU Installation	p.06
\$	CPU Cooler / Fan Installation	p.07
\$	Package Contents & Warranty	p.08



Specifications

Туре	Specification
Motherboard Support	mITX, mATX
Dimensions	370(L) x 280(W) x 315(H) mm
3.5" HDD Drive Bay	4
2.5" SSD Drive Bay	4
Expansion Slots	4
Maximum GPU Length	315mm
Maximum PSU Length	200mm
Maximum CPU Cooler Height	170mm

Front Panel I/O Connections



BUTTONS AND ACTIVITY LIGHTS

These cables are connected to the motherboard for the power button (power sw), reset button, HDD LED, and power LED (P+ / P-).



HD AUDIO

This connector attaches to your sound card or motherboard and is used to provide the front panel mic input and headphone output.



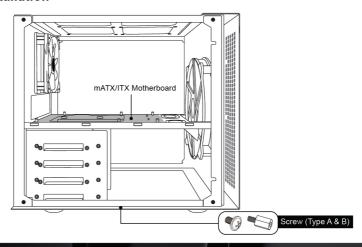
USB 3.0 CONNECTOR

This cable connects to the USB 3.0 header on the motherboard to enable the front USB 3.0 port.

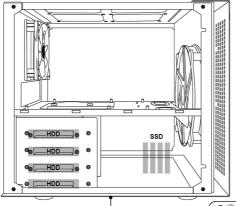
Component List

	VISUAL	ITEM	QTY	APPLICATION
A	©	Motherboard & SSD screw	20	Motherboard and 2.5 hard drive installation
В		Motherboard standoff	3	Motherboard installation
С		HDD mount screw	16	3.5 hard drive installation
D		PSU & Rear expansion slot screw	8	Power supply installation Mounting of GPU and other expansion cards
E		Cable tie	4	Cable management
F	91455	Mini Buzzer	1	Pc Computer Motherboard Case Internal Speaker Connector

Motherboard Installation

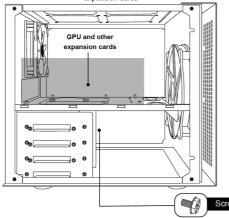


SSD / HDD Installation

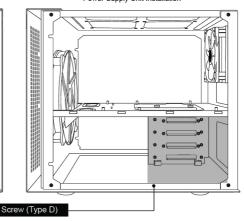


GPU & PSU Installation

Graphics Processing Unit and other expansion cards



Power Supply Unit Installation



CPU Cooler / Fan Installation Supports 2x 120mm/140mm fan (optional) Supports 1x 120mm Fan (included) Up to 170mm **CPU Cooler** Height Supports 1x 200mm Fan (included)

Package Contents

- 1 x TECWARE QUAD Case
- · 1 x Bag of Screws

Warranty

• 1 Year. Please contact your local distributor for support.



www.tecware.co